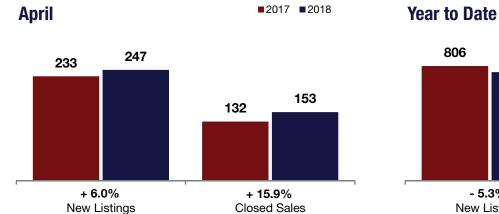


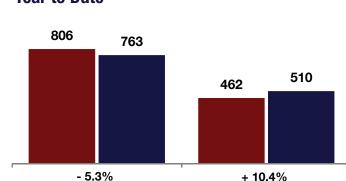
+ 6.0% + 15.9% + 13.5%hange in

Schenctady County	Change in	Change in	Change in
	New Listings	Closed Sales	Median Sales Price
Juiding and Junity			

		April			Year to Date		
	2017	2018	+/-	2017	2018	+/-	
New Listings	233	247	+ 6.0%	806	763	- 5.3%	
Closed Sales	132	153	+ 15.9%	462	510	+ 10.4%	
Median Sales Price*	\$154,250	\$175,000	+ 13.5%	\$152,500	\$162,000	+ 6.2%	
Percent of Original List Price Received*	93.4%	96.9%	+ 3.8%	92.3%	94.3%	+ 2.2%	
Days on Market Until Sale	72	49	- 31.0%	78	67	- 14.1%	
Inventory of Homes for Sale	611	443	- 27.5%				
Months Supply of Inventory	4.0	2.8	- 30.5%				

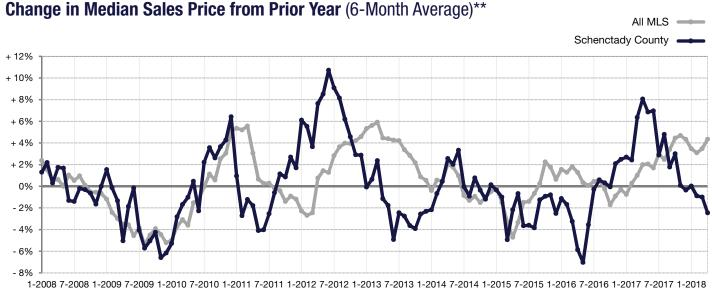
* Does not account for seller concessions. | Activity for one month can sometimes look extreme due to small sample size.





New Listings





Change in Median Sales Price from Prior Year (6-Month Average)**

■2017 ■2018